

#### **2025 HISTORIC REHABILITATION STATE TAX CREDITS**

BY THE NUMBERS



### TAX CREDITS ALLOCATED IN 2025 \$73 MILLION

Total Qualifying Rehabilitation Expenses

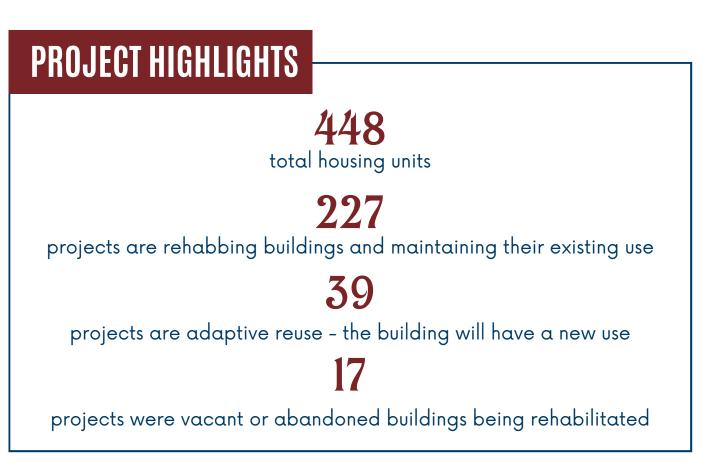
QRE

residential projects receive a **30%** tax credit on their QREs\*



#### commercial + other projects receive a **20%** tax credit on their QREs\*

\*tax credit allocation percentage is dependent on total funding available & number of approved projects for each allocation cycle.



#### RESIDENTIAL REHABILITATION TAX CREDITS

2025 BY THE NUMBERS





# TAX CREDITS ALLOCATED IN 2025 \$7,069,770.09



residential projects receive a **30%** tax credit on their QREs\*

In 2025 we saw an 89.6% increase in residential applications (vs. 2024)

\*tax credit allocation percentage is dependent on total funding available & number of approved projects for each allocation cycle.

69

#### PROJECT SIZE

Project QREs range from 20K to 400K+.

\$20,000 - \$99,999

\$100,000 - \$199,999

28



#### **TYPICAL PROJECTS**

- In-kind Roof Replacement
- Mechanical Upgrades
  - Electrical
  - Plumbing
  - HVAC
- Kitchen & Bath Remodels
- Hardwood Floor Refinishing
- Wall & Ceiling Repair
- Flood repair

HELPING OWNERS MAINTAIN AND PROTECT HISTORIC PROPERTIES INTO THE FUTURE

#### 25%

25% of our total tax allocation budget is set aside for residential projects.

#### **OPPORTUNITY**

Funding is spread between all approved projects, not first come, first serve.

#### **COMMERCIAL & OTHER REHABILITATION TAX CREDITS**

#### 2025 BY THE NUMBERS

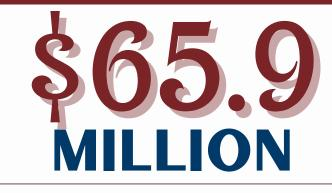
COMMERCIAL & OTHER PROJECTS

> Commercial includes Hotels, Storefronts, Mixed Use properties. Tax Exempt projects are indicated by Other.

project QREs range from S30K to S10M+.

for the first time in the program's 20 year history, commercial & other projects received the full **20%** tax credit on their **QREs**\*

#### ALLOCATIONS



\*Commercial & Other rehabilitation projects are eligible for a 20% tax credit allocation. In previous years, the high number of supportable projects received required the allocations to be prorated. In 2025, all projects received the maximum allocation.

63 COMMERCIAL PROJECTS

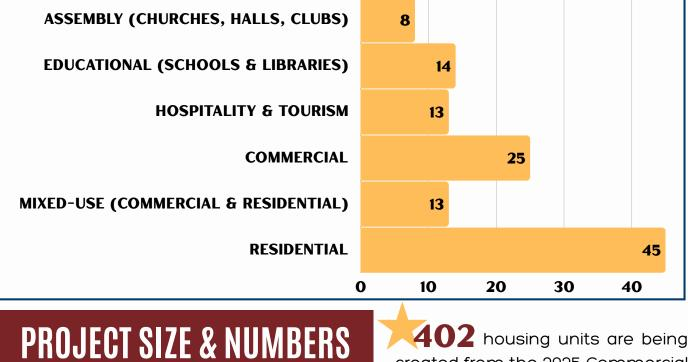
**# OF PROJECTS** 

Total Qualifying **Rehabilitation Expenses** 

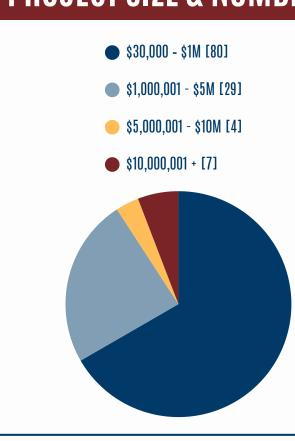
## \$359,682,384

#### **PROJECT TYPES**

57 "OTHER" PROJECTS



AGRICULTURAL



**402** housing units are being created from the 2025 Commercial + Other projects.

#### **OPPORTUNITY**

Funding is spread between all approved projects, not first come, first serve.

#### 75%

75% of our total tax allocation budget is set aside for commercial & other projects.

Information current as of June 2025